
# Mass-Spring Systems







1 Structure-Borne Noise and Its Consequences





#### Calm sets in

Road traffic and trains cause structure-borne noise due to their speed and weight. This noise spreads out through the ground and causes vibrations in buildings and nearby machines or sensitive measurement equipment.

Buildings, equipment and machines are themselves systems capable of vibration. Excitation by trains or traffic is amplified by the structure of the buildings and objects affected. The mechanical vibrations and the resulting secondary air-borne sound, in other words noise, are harmful to humans in the case of long-term exposure.

Vibrations also influence the functioning of machines and equipment, in some cases significantly impairing their operation or negatively influencing quality and productivity. In addition, dynamic overloading of the building structure poses the risk of damage to the building, such as subsiding and cracks.



# 2 | Highly Effective | Structure-Borne Noise Protection

Effective over decades

Structure-borne sound emissions can be reduced at their point of origin through various measures tailored to the specific requirements. Mass-spring systems are used in situations where the highest demands are placed on structure-borne sound protection. The materials Sylomer® and

Sylodyn® are used throughout the world as individual, elastic supports. They guarantee the required effectiveness for decades. Combined with Getzner's technical know-how, these proven materials are now considered to be the standard high-tech solution for mass-spring systems.







#### Advantages of Sylomers and Sylodyns supports

- Reliable, homogenous and lasting elasticity
- Short-term, even extreme, overloading is possible
- Can be directly driven over by heavy vehicles
- Low construction costs thanks to simple and fast installation
- Various shapes are possible by varying the density, thickness and loaded area of the material
- High efficiency and long-term stability
- Minimal maintenance expenses

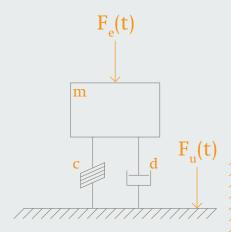
Sylomer and Sylodyn are the ideal materials for use as highly elastic supports in a mass-spring system whatever the construction method.

# 3 How a Mass-Spring System Functions

## Effectively isolating vibrations

The goal of vibration isolation is to dynamically decouple the superstructure from its environment in order to reduce the transmission of vibrations and structure-borne sound.

This decoupling is achieved by creating a system capable of vibration. If a permanently elastic spring layer, such as Sylomer® or Sylodyn®, is installed, the isolation takes place directly at the source of the emissions. This ensures that the support point force  $F_u(t)$  is smaller than the exciter force  $F_e(t)$ , resulting in reduced vibrations produced by the support point forces.



The function of an elastically supported superstructure can be described very easily using an alternate system, referred to as a single degree of freedom system. Many vibration problems can be approximately explained with this simple physical model. If the superstructure mass is brought out of equilibrium by a brief exciter force  $F_e(t)$ , the mass executes vibrations with the natural frequency  $f_o$ .

$$f_0 = \frac{1}{2\pi} \cdot \sqrt{\frac{c}{m}}$$

c = dynamic spring stiffness
m = superstructure mass +
 unsprung mass of wheelset



The speed with which these vibrations decrease in amplitude depends on the damping of the spring. For Sylomer® and Sylodyn® materials, the damping is described by the mechanical loss factor.

The amplitude frequency response (amount of transmission function) must be determined in order to evaluate a mass-spring system. This describes the amplitude relationship based on the frequency f or based on the frequency relationship between the support point force  $F_{\rm u}(t)$  and the exciter force  $F_{\rm e}(t)$  in the case of source isolation.

Two areas exist in the vibration isolation system, namely an amplification area and an isolation area.

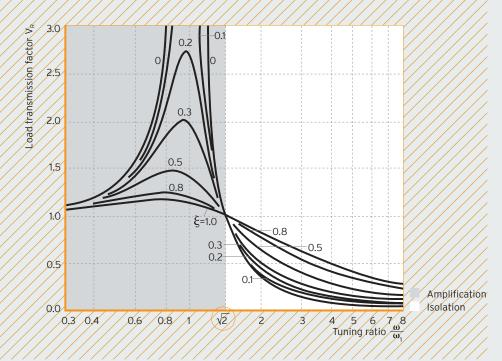
The amplification only occurs if an exciter frequency is present that matches the natural frequency of the elastic support or in the case of broadband stimulation.

The isolation starts at a frequency that corresponds to  $\sqrt{2} \cdot f_0$ . The amplitude frequency response indicates that the amplification at the insulator natural frequency  $f_0$  is reduced with an increas-


ing level of damping, while the level of isolation decreases with increasing damping.

In terms of the properties of the spring in a mass-spring system, this means that the system must have the lowest possible ratio of dynamic to static stiffness. The dynamic stiffness of the support should also only be subject to minor changes due to frequency and load.

The dimensioning of a mass-spring system is an optimization problem for engineers. This problem requires in-depth and specialized knowledge, which Getzner has offered with its partners for years. The functioning of a mass-spring system can, however, be greatly affected by standing water under the mass trough and within the system. When installing a mass-spring system, it is therefore essential to ensure sufficient long-term drainage.



# 4 Design Variants



A number of different designs have been developed by European railway companies for mass-spring systems in recent decades. For instance, there are designs with either in-situ casted or prefabricated concrete slabs as well as combinations of the two, both with and without ballast beds.

n designing an elastic support for mass-spring systems, the selected construction method is also important for the functionality and economic efficiency of the overall system.

Whether full-surface, linear or pointlike support - Getzner's know-how ensures technically faultless, economically sustainable and functional solutions.







Full-surface support

Linear support

Point-like support



Full-surface support

pepending on the specific application, a full-surface elastic support achieves natural frequencies in the range of 14-25 Hz. This corresponds to an achievable structure-borne noise damping of up to 30 dB in the supercritical frequency range.

A full-surface elastic support from Getzner offers advantages in the following areas:

- Simple, fast and inexpensive construction methods
- Low risk of construction errors
- Wide-area load distribution in the subsoil
- Damping of structural vibrations of the track support elements
- Low number of installation joints
- High horizontal stability of the entire system
- Economy of the entire system



Linear support

inear supports are preferred in mass-spring systems that make use of prefabricated elements or combine prefab with in-situ casted concrete. The horizontal forces that arise both in the direction of travel (braking and acceleration forces) as well as perpendicular to the track axis (e.g. centrifugal forces, side forces resulting from track geometry errors) can be handled well by the relatively large support surfaces.

With linear support, it is possible to achieve lower support structure natural frequencies (8-15 Hz) than with full-surface support while keeping expenses reasonable. Overall, linear support achieves a higher damping of structure-borne sound.



Point-like support

The selected construction method for the track support slabs or track troughs determines the type of point-like support. Generally it is used with track support slabs created using site-mixed concrete and lifted into place after hardening. The supports are inserted through openings in the plate.

Since train operations give rise to horizontal forces, attention must be paid to the transmission of these forces during dimensioning of the generally relatively small support surfaces. In order to limit the horizontal deflections in line with the requirements, the optimal values for shear modulus, support layer thickness and support area are used in practice.

The lowest natural frequencies are achievable with point-like supports (5-12 Hz). This type of support satisfies the highest requirements for structure-borne sound protection. Structure-borne sound damping of 30 dB and more can be achieved with this type of system.

# **5** Design of Elastically Supported Transitions

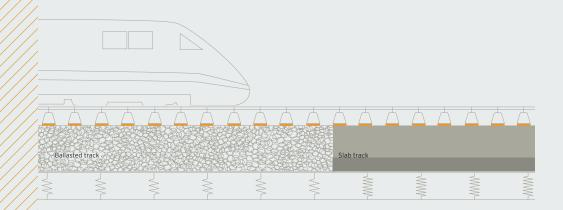
## For a smooth transition

The transition areas between neighboring superstructure types (ballasted track, slab track) must be planned very precisely in order to prevent lasting flaws in the track. Transition areas always arise for mass-spring systems since these are accompanied by higher deflection than normal superstructures. Due to temperature fluctuations and concrete deterioration, the transition areas are also subject to special loads. Getzner offers competent solutions in this area as well.


For example, the required system stiffness in the transition structures can be achieved in the following ways:

- Compressed support arrangement
- Change to the support material stiffness
- Installation of special rail fastenings
- Installation of undersleeper pads

The fact that excessive support point forces can overload a rail fastening must be considered during implementation. Using finite element analysis (FEA), Getzner calculates and simulates all factors for the optimal design of transition areas.



Transition between mass-spring system and slab track with elastic undersleeper pads.



# 6 | Construction Errors

## Our experience gives you security

construction or design errors and improper or absent features can in some cases affect the real properties of mass-spring systems.

#### Examples include:

- Insufficient or absent drainage resulting in a "stamp effect" within the system
- For full-surface systems: absent, unsuitable or excessively stiff side mats
- Faulty isolation of cable shafts, drainage inlets and other connections
- Unsuitable support material or support layer thicknesses below specific minimums
- Large number of installation joints
- Improper, careless installation of the support material
- Structural design, such as the length of the deck slab or design of the reinforcement, insufficient load distribution on the elastomer



Execution flaws in a mass-spring system can generally only be corrected later at great expense and effort. Depending on the severity of the flaws, it is sometimes necessary to completely rebuild the track.

## 7 Requirements for an Elastomer Support



#### Multi-faceted and proven

or more than four decades, the materials Sylomer® and Sylodyn® have proven themselves to be an effective protection against vibrations and structure-borne sound in railway superstructures.

Getzner materials contribute to the protection of structures, improve the stability of railway tracks and reduce the dynamic load on the ballast, thereby lowering maintenance expenses as well, Even after more than 30 years, railway applications made of Sylomer® and Sylodyn® remain effective. When samples were removed and tested, the elastomer showed no fatigue even after many years of operation.


Especially with partial surface support, it is particularly important to define the requirements for the support material and the quality monitoring on a project-specific basis.

The standard DIN 45673-7, Mechanical vibration - Resilient elements used in railway tracks - Part 7: Laboratory test procedures for resilient elements of mass-spring-systems, provides additional information on suitability for use and testing of the static-dynamic stiffnesses.

#### Conditions for functioning and long-lasting massspring systems:

- The static and dynamic stiffnesses must be evaluated in order to determine the specifically required properties of the support.
- Changes to the specific support properties due to operating loads are tested with long-term vibration tests consisting of at least three million load changes.
- Changes to the support properties due to environmental influences (e.g. ozone, water, oils, chemicals) must also be evaluated.
- Further tests determine the extent to which the track geometry changes due to creeping, operating loads and environmental influences.
- The quality of the support is carefully monitored even before installation.

# 8 | Finite Element | Analysis







### Finite element analysis yields the following results:

- Support capacity of the support slab
- Static deformation due to dead weight
- Natural modes
- Natural frequencies
- Strength information
- Dynamic loading and vibration movements
- System behavior under defined stimulation
- Prediction of the dynamic behavior of a system for various system parameters
- Required modifications for a desired dynamic behavior

# Know what you are dealing with

substitute physical system consisting of mass relationships, stiffnesses and damping coefficients must always be developed for a system analysis. The most well-known system analysis method is finite element analysis (FEA).

In vibration isolation, it is generally assumed that the vibration-isolated object (the support slab of the track) and the subsoil are each rigid bodies. The purpose of this assumption is to verify the effect of the vibration isolation by way of simulation. However, if one wishes to identify limitations and understand the total behavior of the system, additional degrees of freedom that are relevant to the real system are identified and analyzed using FEA.

The design requirements are constantly growing. Getzner offers a wide range of services as a competent partner to planners and engineers working on this complex subject.

9 Installation Information







Isolation of a mass-spring system against drains

## Preparatory measures

When installing, it is important to ensure that the Sylomer® or Sylodyn® support layer completely decouples the subsequently laid support slab from the environment. Sound bridges can prevent functional vibration isolation. It is also important to ensure drainage of the system.

The subsoil must therefore be flat and free of pointed or sharp objects. If this is only possible to a limited extent, it is possible, for example, to lay a fleece between the subsoil and the mat to protect the support layer. A sub-base of concrete has also proven effective. Special discrete bearings must be stable and accurately positioned. A corresponding base with a steel frame represents one effective option.

Reinforcement may be useful for a full-surface solution. In this case, sufficient load distribution from the reinforcement to the Sylomer® or Sylodyn® mats must be ensured. Corresponding supporting surfaces (wood or plastic panels) prevent excessive surface compression or deflections.

#### Delivery

etzner delivers the materials directly to the construction site: side mats, linear supports and discrete supports on pallets, ground mats as rolled sheets with a standard width of 1.50 m. Depending on the geometry and installation conditions, Getzner assembles the mats at the factory, allowing fast and economical installation on-site.

The ground mats can be laid both parallel and perpendicular to the track axis. It is important here to keep the number of joints to a minimum. The remaining joints are sealed with tape to prevent the concrete mixture from entering and creating structure-borne sound bridges.

#### Laying

Getzner always pays attention to the total weight when assembling the rolls. This means that the mats can easily be laid by a two-man team. In this way, it is possible to lay over 500 m² per person each day. Linear and discrete supports can even be positioned by a single person. The mat length or protruding corners can be easily corrected by the person laying the mats using disposable knives.

If desired, Getzner will create professional installation plans or provide a construction supervisor to guarantee proper installation.

# 10 International References



etzner solutions can be found around the world - as can Getzner experts. With our 10 branch offices, we have a local presence in important geographic regions. We serve practically all of the relevant markets in the world with our numerous sales partners.

#### Branches in:

– Bürs, Austria









Milan tram line

Nottingham tram line

Munich underground line

projects realized by Getzner speak for themselves. Here is a sampling of our reference list in the railway sector:



#### Standard-gauge railway

#### Select projects:

- Brenner rail axis, northern approach line Brenner Zulauf Nord, Römerberg Tunnel, Zammer Tunnel, Arlberg Tunnel, New Lainz Tunnel, Sittenberg Tunnel (ÖBB)
- Leipzig City Tunnel
  Old Mainz Tunnel
  New Mainz Tunnel
  City Tunnel Leipzig,
  Alter Mainzer Tunnel,
  Neuer Mainzer Tunnel,
  Tiergarten Tunnel,
  Berlin North-South,
  Lehrter Bahnhof (train station),
  Amperbrücke (bridge),
  Cologne/Bonn airport connection,
  Siegauen Tunnel,
  Audi Tunnel Ingolstadt (DB AG)
- NEAT: Zurichberg Tunnel,
   Zimmerberg Tunnel (SBB)
- Rome-Fiumicino,
   Udine-Tarvisio,
   Milan-Saronno,
   Catania (FS)
- Channel Tunnel Rail Link (Network Rail)
- Brussels (SNCB)

#### Tram lines

– Augsburg	– Milan
– Barcelona	<ul> <li>Montpellier</li> </ul>
– Berlin	– Munich
– Bern	– Nantes
– Bordeaux	– Nice
– Brest	– Nottingham
<ul> <li>Constantine</li> </ul>	– Orléans
– Essen	– Paris - St. Denis

- Florence - Paris - T1
- Geneva - Prague
- Gothenburg - Rome
- Graz - Rouen
- Grenoble - Santo Do

GrenobleIsfahanSeville

Le Mans
Linz
Lyon
Madrid
Marseille
Mashhad
Strasbourg
Stuttgart
Tenerife
Valencia
Vienna

# Underground/ rapid transit lines

- Athens Krakow - Milan - Augsburg - Berlin - Munich - Bochum - New York - Buenos Aires - Nuremberg - Dortmund - Sao Paulo – Düsseldorf – Vienna Hong Kong – Zurich

- Incheon

# B MFS Trams en © Copyright by Getzner Werkstoffe GmbH | 07-2016

#### Getzner Werkstoffe GmbH

Herrenau 5 6706 Bürs Austria T +43-5552-201-0 F +43-5552-201-1899 info.buers@getzner.com

#### Getzner Werkstoffe GmbH

Am Borsigturm 11 13507 Berlin Germany T +49-30-405034-00 F +49-30-405034-35 info.berlin@getzner.com

#### Getzner Werkstoffe GmbH

Nördliche Münchner Str. 27a 82031 Grünwald Germany T +49-89-693500-0 F +49-89-693500-11 info.munich@getzner.com

#### Getzner Spring Solutions GmbH

Gottlob-Grotz-Str. 1 74321 Bietigheim-Bissingen Germany T +49-7142-91753-0 F +49-7142-91753-50 info.stuttgart@getzner.com

#### Getzner France S.A.S.

Bâtiment Quadrille
19 Rue Jacqueline Auriol
69008 Lyon
France
T +33-4 72 62 00 16
info.lyon@getzner.com

#### Getzner Werkstoffe GmbH

Middle East Regional Office Abdul - Hameed Sharaf Str. 114 Rimawi Center - Shmeisani P. O. Box 961 303 Amman 11196, Jordan T +9626-560-7341 F +9626-569-7352 info.amman@getzner.com

#### Getzner India Pvt. Ltd.

1st Floor, Kaivalya 24 Tejas Society, Kothrud Pune 411038, India T +91-20-25385195 F +91-20-25385199

#### Nihon Getzner K.K.

6-8 Nihonbashi Odenma-cho Chuo-ku, Tokyo 103-0011, Japan T +81-3-6842-7072 F +81-3-6842-7062 info.tokyo@getzner.com

#### Beijing Getzner Trading Co.; Ltd.

Zhongyu Plaza, Office 1806 Gongti Beilu Jia No. 6 100027 Beijing, PR China T +86-10-8523-6518 F +86-10-8523-6578 info.beijing@getzner.com

#### Getzner USA, Inc.

8720 Red Oak Boulevard, Suite 528 Charlotte, NC, 28217, USA T +1-704-966-2132 info.charlotte@getzner.com

www.getzner.com



